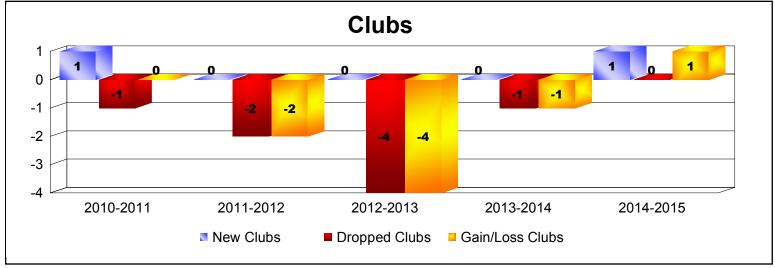
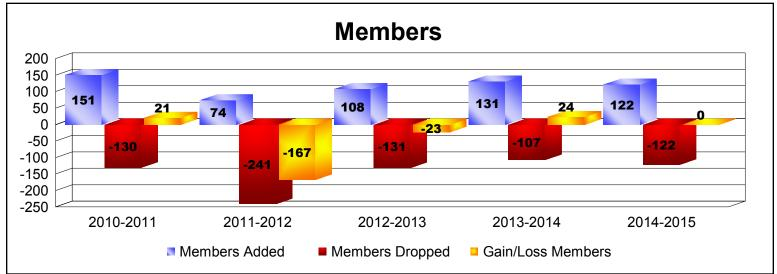
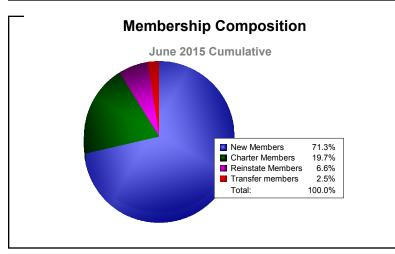
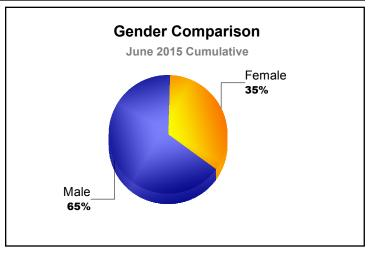
District 11 A1 As of June 2015 Cumulative

| Year | New Clubs | Dropped Clubs | Gain/ Loss Clubs | New Members | Charter Members | Reinstate Members | Transfer Members | Total Member Added | Total Members Dropped | Gain/ Loss Members |
|-----------|--------------|------------------|------------------------|----------------|--------------------|----------------------|---------------------|--------------------------|-----------------------------|--------------------------|
| 2010-2011 | 1 | -1 | 0 | 108 | 29 | 10 | 4 | 151 | -130 | 21 |
| 2011-2012 | 0 | -2 | -2 | 49 | 0 | 17 | 8 | 74 | -241 | -167 |
| 2012-2013 | 0 | -4 | -4 | 86 | 2 | 10 | 10 | 108 | -131 | -23 |
| 2013-2014 | 0 | -1 | -1 | 108 | 0 | 19 | 4 | 131 | -107 | 24 |
| 2014-2015 | 1 | 0 | 1 | 87 | 24 | 8 | 3 | 122 | -122 | 0 |
| Average | 0 | -2 | -1 | 88 | 11 | 13 | 6 | 117 | -146 | -29 |









MBR0065 Page 1 of 1 7/23/2015 9:11:53AM